



# LEXIS MEDICAL NAVIGATOR™ QUICK REFERENCE GUIDE

Lexis Medical Navigator<sup>™</sup> can help you conduct complex medical malpractice research with ease, speed and confidence. Use the tips in this reference guide to take full advantage of the timesaving features. Detailed instructions will help you work within each of the task-based areas or "pods."

On the road? Access Lexis Medical Navigator™ with current tablets and laptops. Just sign in! Lexis Medical Navigator screens adapt to most devices automatically.

Getting Started with Lexis Medical Navigator™	2
Beginning Your Research and Finding Your Medical Topic	3
Viewing All Medical Topics	4
Selecting Your Medical Topic and Navigating the Dashboard	6
Working in the Case Value Assessment Pod	7
Working in the Standard of Care Pod	8
Working in the Legal Analysis Pod	9
Working in the Expert Witness Pod	11
Working in the Research Parties Pod	12
Working in the Elsevier® First Consult Pod	13
Working in the Medical References Tab	14
Conducting Additional Research	15

Please note: All screens shown in this guide may change slightly as new sources, features and enhancements are added.

### Getting Started with Lexis Medical Navigator™

1. Sign in to Lexis Advance®

2. **Select** – next to Research at the top left of the Lexis Advance home page. Choose Lexis Medical Navigator.

Forgot ID or password? Call LexisNexis® Customer Support at 1-800-543-6862.

Find the Lexis Medical Navigator homepage display below.

Lexis Medical Navigator"	Lexis Medical Navigator <sup>~</sup>	Client-None + History + More +
	ind a Dashboard Topic	Q
	board Topics	View all Medical Topics
	Adult Neurology	
	Anesthesiology	
	Cancer Screening & Diagnosis	
	Cardiovascular Medicine & Surgery	
	Chiropractic Medicine	
	Cosmetic Surgery	
	Dental	
	Ear, Nose & Throat	
	Emergency Medicine	
	Gastroenterology	
	Geriatrics & Long Term Care	
	Hematology	
	Internal Medicine & Infectious Diseases	
	Medications & Contrasts	
	Obstetrics & Gynecology	
	Ophthalmology	
	Orthopedics & Orthopedic Surgery	
	Pediatrics	
	Podiatry	
	Psychiatry	
	Rehabilitative Medicine	
	Surgery	
	Urology	
CarlexisNexis* About LexisNexis® Privacy Pol	arms & Conditions Sign Out Copyright © 2018 LexisNexis. All rights reserved.	< RELX Group*

**Navigate quickly** with this black header (a.k.a. the "experience bar"). Available on most Lexis Medical Navigator screens.

A Return to this screen anytime. Just click!

- C Add or change a client or matter ID. Click and select an existing client ID or add new ones.
- P Return to previous research. Find topics and documents from the last 90 days. Click and choose from the last five searches or documents. Or click View All History for more.
- E Move to work Folders, settings, sign out and more. To make Lexis Medical Navigator your default start page, select More, then Settings. Select Lexis Medical Navigator from the Start Page ▼. Save changes.

### Beginning Your Research and Finding Your Medical Topic: Two Ways to Start

Lexis Medical Navigator offers you access to more than 100 of the Most Commonly Litigated Medical Topics with interactive dashboards for finding, using and saving information. In addition, you can research hundreds of additional medical topics beyond the Lexis Medical Navigator dashboard.

≝ Løis Advance® Lexis Medical Navigator <sup>™</sup>			Client:-None- • History • More •
	Lexis Medical Na	vigator	
	Find a Dashboard Topic	Q	
	Fina a Dashboara Topic	4	
	Jashboard Topics	C View all Medical Topics	
,	Adult Neurology		
,	Anesthesiology		
	Cancer Screening & Diagnosis		
	Bladder Cancer		
	Brain Cancer		
	Breast Cancer		
	Cervical Cancer		
	Colon, Rectal Cancer		
	Kidney Cancer		
B	Leukemia (Blood Cancer)		
	Lung Cancer		
	Melanoma		
	Non-Hodgkin Lymphoma (Lymph System Cancer)		
	Ovarian Cancer		
	Pancreatic Cancer		
	Prostate Cancer		
	Testicular Cancer		
	Thyroid Cancer Uterine Cancer		
	Chropractic Medicine     Chiropractic Medicine		
	Cosmetic Surgery		
	Dental		
	Ear, Nose & Throat		
	Emergency Medicine		
	Gastroenterology		
-			
	Internal Medicine & Infectious Diseases		
	Medicalizes 0 Contracto		

- A Search the Dashboard Topics. If you know your topic terms, you can use the red search box.
  - 1. Enter your search terms, e.g., ENTER: breast cancer and select **FIND**.
  - 2. Choose your Dashboard Topic from the research results list. (Your search words are highlighted.) For example, select Breast Cancer.
  - 3. Your topic Dashboard displays (not shown).

- **B** Browse the Dashboard Topics by medical specialty:
  - 1. Review the topic table of contents (TOC): click > next to a medical specialty to display its relevant topics. For example, click4next to Cancer Screening & Diagnosis.
  - 2. Select your topic, and your topic Dashboard displays (not shown). To close a section of the TOC, click - next to the specialty.



Find topics beyond the list of Dashboard Topics (or to c search all available journal and medical illustrations), select View all Medical Topics.

#### Viewing All Medical Topics

Review and research hundreds of medical topics outside the Lexis Medical Navigator Dashboard Topics with the View All Medical Topics page, which displays when you select the **View all Medical Topics** link on the Lexis Medical Navigator home page. This page helps you with two tasks:

Add to 🚞 👻 🔒 👻 🛛	<b>₩</b> - [	3
Search for a Medical Topic	6 3	A B C D E F G H I J K L M N O P Q R S T U V W X Y Z
traumatic brain injury ×	Q.	A
Search to view medical reference	ces.	Abdominal pain in children, recurrent
в		Abnormal labor
•		Abortion, spontaneous
		Abrasion, corneal
		Abruptio placentae
		Abscess, axillary
		Abscess, brain (cerebral)

A **Browse an alphabetical list** of medical topics. Select a topic and a detailed Elsevier<sup>®</sup> First Consult document displays automatically (not shown). Learn more about Elsevier First Consult documents here.

**B** Search a medical topic and view Elsevier First Consult documents, plus search more than 1,600 Elsevier full-text medical journals, textbooks, medical abstracts and other medical sources and medical images. To run a search:

- 1. **Enter** your search words, e.g., ENTER: *traumatic brain injury*, and select the magnifying glass search button. (See above.)
- 2. Select an Elsevier First Consult document from the list of links. Or ...

3. Review additional journals and images that include your search words. Select View Medical References.

Medical Topics		3
Add to 📷 👻 🖨 💌 🖻 💌	a	View Medical References
traumatic brain injury	Results	
Search for a Medical Topic	Concussion	
traumatic brain injury × Q	Traumatic brain injury 2	
Search to view medical references.	Central adrenal insufficiency	
	Epidural hemorrhage	
	Acute subdural hematoma	
	Assessment and management of the acutely agitated or violent adult	
	Neonatal seizures	
	Primary blast injuries	

#### Viewing All Medical Topics

When you select the **View Medical References** link from the View All Medical Topics page (see previous page), you move to these results:

Me	dical Ref	erences Open in Lexis Advance research 🖾 D Reference	lllustrations
esults for: traum	atic brain	injury   Actions - C	1
Scientific	10,000+	Scientific (10,000+)	
Web	Get		Sort by: Relevance
larrow By		<ul> <li>Review, The young brain and concussion: Imaging as a biomarker for diagnosis and pro-</li> </ul>	ognosis
<ul> <li>Search Within Result</li> </ul>	lts	Neuroscience & Biobehavioral Reviews, (2012) 36 ENEUBR 6 1510-15 4550 words	60
Enter search terms	Q,	Chiu, A. Brown, D.P. Cain; Repeated mild lateral fluid percussion <mark>brain injury</mark> in the rat causes cumulatin term behavioral impairments, neuroinflammation, and N.H. Meng, L.W. Chou, Permanent central diabetes insipidus after mild <mark>traumatic brain injury; Brain</mark> Inj	j.; Vol. Scientific Publications
<ul> <li>Category</li> </ul>		<ol> <li>(2009), pp. 1095-1098. Su et al., 2005 D.H. Su, Y.C. Chang, C.C. Chang; Post- traumatic anterior and pituitary dysfunction; J. Formos. Med. Assoc.; Vol</li> </ol>	posterior Date Jul 01, 2012
Scientific Publications	32,429	incidence of dysautonomia and its relationship with autonomic arousal following traumatic brain injury; Inj.; Vol. 21, (2007), pp. 1175-1181. ). Autonomic dysregulation can	
Medical References	20,798	Stocker, S. Ludwig, C.L. Bassetti, Sleep-wake disturbances 6 months after traumatic brain injury. a pro study; Brain ; Vol. 130, (2007), pp. 1873-1883.) and melatonin (	spective
Select multiple		of the long-term cognitive, affective, and physical sequelae of mild traumatic brain injury; Brain Cogn.;	
<ul> <li>Publication Type</li> </ul>		(2006), pp. 209-211. Ruff, 2011 R.M. Ruff, Mild traumatic brain injury and neural recovery: rethinking the NeuroRehabilitation; Vol. 28, (2011),	debate;
Magazines & Journals	28,813		
Scientific Materials	3,516	2. Review, Persistent cognitive dysfunction after traumatic brain injury: A dopamine hyp	othesis
Legal News Web-based Publications	70 28	Neuroscience & Biobehavioral Reviews, (2009) 33 ENEUBR 7 981-1003, 15727 words	Content
Newsletters	20	function, cerebral glucose metabolism and D2 receptor availability in chronic traumatic brain injury: a st using positron emission tomography (PET); Brain Inj.; Vol. 19, (2005), pp. 471-479. ). This places an	tudy L Scientific Publications
Select multiple		Gualtieri, 1988 C.T. Gualtieri, Pharmacotherapy and the neurobehavioural sequelae of traumatic brain i Brain Inj.; Vol. 2, (1988), pp. 101-129. Tolias and Bullock, 2004	injury; Date Jul 01, 2009
<ul> <li>Geography</li> </ul>		Brain III, vol. 2, (1988), pp. 101-129. Totals and bullock, 2004 estrous cycle stage and gender on behavioral outcome after experimental traumatic brain injury, Brain Vol. 998. (2004), pp. 113-121, Cheng et al., 2007	
Asia		L.W. Jenkins, D.M. O'Dell, B.R. Pike; Selective cognitive impairment following traumatic brain injury in I	rats;
Europe		Behav. Brain Res.; Vol. 59, (1993), pp. 169-173. Hamm et al., 1996a	
Middle East		Enomoto, T. Osugi, H. Satoh, T.K. McIntosh, T. Nabeshima; Pre- injury magnesium treatment prevents traumatic brain injury -induced hippocampal ERK activation, neuronal loss, and cognitive dysfunction in	
North America		et al., 1998 S. Hogg, D.J. Sanger, P.C. Moser; Mild traumatic lesion of the right parietal cortex in the rat:	
Oceania		characterisation	

- A Return to the Medical Topics page where you entered your search.
- **B** Keep your search terms in view.
- Select Actions to add your search results to a work Folder, re-run your search with search words and connectors, create a link to the results that you can share and more.
- Open a new window with your results in Lexis Advance to edit your query or compose your own new search in Lexis Advance research.
- **View your results within the available relevant journal articles.** (This is the default display.) Select Illustrations to view illustrations retrieved.
- **F** Move from Scientific results to Web content results.
- **G** Save results documents to a Folder. Check the boxes next to the document titles then click the **Add to Folder** icon. Select a **Folder**. When that document appears in future results, it displays the Saved to Folder icon (not shown). Click the icon for quick Folder access.

- (H) Print, download or email without opening documents. Check the boxes next to document titles you need, then click the appropriate icon. Also create a printer-friendly page of your results.
- Sort documents. Default is by relevance. Use the to re-sort by date, document title and more.
- **J** Select a document by the title.
- **Refine your search** to a smaller, more focused results set. Category filter allows you to distinguish between full text (scientific publications) and abstract only (medical references). Filter by specific sources, date range and more. To add filters: Click a filter link; it displays in blue under Narrow by. To remove the filter, just click the "X" in the blue box.
- **Determine relevance.** See your search terms in context to help determine which documents are on point.

# Selecting Your Medical Topic and Navigating the Dashboard

When you select one of the **Dashboard Topics**, your interactive Dashboard for that topic displays automatically. Each Lexis Medical Navigator dashboard features four areas (pods) built to help you with four of the most critical research tasks involved in a medical malpractice case. Once the dashboard displays, you can quickly and easily select options in each pod. The Standard of Care pod utilizes highly sophisticated Q&A technology and offers content developed by doctors and nurses to guide you quickly to the information and results you need. You can also save the information that you entered into the pod and return to your research later. Plus you can navigate seamlessly from each pod back to the Dashboard as well as among the pods; just click a tab of interest in the navigation ribbon at the top of the screen.

- Case Value	Standard of		Expert	Research	Elsevier's	Medical		
Dashboard Assessment	Care	Legal Analysis	Witness	Parties	FirstConsult	References		
Dashboard D								
Add to 📷 👻 🖨 👻								
XTX			•		4			
			è.					
Case Value Assessment		Standard of Care			Legal Analysis			
Complete the Case Value questionn	aire for	Complete the Standa	ard of Care	0	Complete the Legal Questionnaire. Legal			
an assessment of your medical malp case value.	ractice	Questionnaire to find deviations in the standard of care for your selected topic.			Analysis will search for and display results that best match your answers.			
Find an Expert Witness		Research Parties		EI	sevier's First Consu	ilt 👝		
Aaronson, Stuart Alan M.D.,B.S. Cancer Oncology Elology Cell Biology	^	No research party re	cords to display	В	Breast cancer			
Embryology Medicine Molecular Bi Dna Testing & Analysis Virology					Adenocarcinoma of unknown primary			
Microbiology Breast Cancer				Fi	brocystic breast chan	ges		
Abbot, Rodrick M.D. Oncology		0			ertility preserving opti-	ons for women		
G					Menopause			
Abbott, Roderick M.D. Oncology								

A **View** your topic on all pod screens.

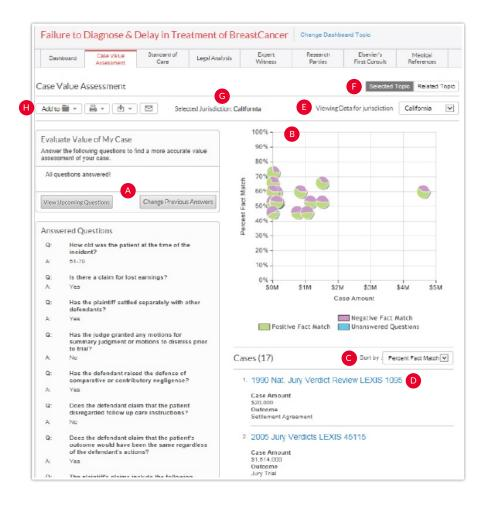
- **B Go back** to the Lexis Medical Navigator home page to select another topic.
- Navigate pods with a click. This ribbon of tabs is available on all pod screens. Move among pods quickly without losing the answers/information you've already added.
- Select the Dashboard tab to return to this screen from any pod. (You may be asked if you want to save your work.)

- Add to a work Folder. Select the icon to save all of the pods—and your work in them—to a work Folder.\*
- **F** Print, download or email a PDF of this screen. Select the icon and follow the simple screen instructions.
- Relevant Experts for your topic are identified. Click
   View all Expert Witnesses or Find an Expert Witness for the full list.
- H Add parties to research. You can link to each party and your research from this screen.
- **Select a link in this pod and open** an Elsevier First Consult document without opening the pod.

\*Save your Dashboard work and return again. In many instances, you may not finish work you research across the Dashboard in one session. In that case, return to the Dashboard and continue your research with the information you've already compiled. To save your work, save the Dashboard to a work folder, and then return to continue your work. To open your Dashboard from a work Folder, select **More**, then **Folders** from the black experience bar. Select your Folder then choose the link to your Dashboard.

#### Working in the Case Value Assessment Pod

Through the Case Value Assessment Pod, you can evaluate the risk to prosecute or defend a case by leveraging an unmatched collection of verdict & settlement documents. This pod helps you research the outcomes of cases similar to yours, and quickly determine the best way to proceed. Simply enter case facts and see how comparable cases have resolved, estimate the value of proceeding or settling, and research specific case documents.



Add case facts quickly. The interactive display takes you through the questions. Click to select answers. As you add information, the accompanying chart (see B) changes to reflect your answers. You can change your answers as more facts come to light. Even view upcoming questions. Answer as many questions as you believe are relevant to your case, in any order.

B See the big picture fast! The chart compiles icons for relevant cases. As you answer questions, you can see which cases are the best match as well as the value of the cases.

C Re-sort cases as needed. The cases with the closest fact match display first (default). Select the and re-sort by case outcome (e.g., trial, arbitration awards or settlement agreement) or by award amount (lowest first).

- View a full-text case document. Click the case document link. View case summaries, expert witness details, etc., (varies by document type).
- **View results** for other jurisdictions. When you return to answering questions, the screens revert back to your originally selected jurisdiction.
- Select a related topic and view verdict & settlement documents plus a value chart. Just click Related Topic.
- G Display of your Selected Jurisdiction.
- H Delivery options available. Save your work to a folder or print, download or email your work and results within a pod.

### Working in the Standard of Care Pod

Quickly identify potential breaches in treatment protocol with the Standard of Care pod. Behind the scenes, expert medical consultants have reviewed medical journals, guidelines and textbooks, and compiled standards of care into an easy-to-use, interactive Q&A format. As you answer, the analysis column will identify issues in real time.

Dashboard	Case Value Assessment	Standard of Care	Legal Analysis	Expert Witness	Research Parties	Elseviar's First Consult	Medical References
ndard of (	Care						
dd to 💼 👻	<b>₽</b> ▼ <b>+</b> ▼						
valuate b	reaches in the	standard of	care Sta	ndard of Care	Analysis		
	owing questions to owed for your case.		•	lon issue 🔴 Issue Show only the issues	•		
	it referred to a sp	ecialist?		Was the patient 5	Queers of em or	older? B	
Yes No				was the patient 5	o years of age or	olders B	
Answer unkn	own	-		Yes			
the present with hanges, nipple	mportant? east specialist is re th symptoms like b changes, or persi- ic patient with histo	reast lumps, skin stent unilateral bre	nts		y at intervals of 1 to	nded for women bet 2 years dependent o	
liok here for a	dditional informatio	n at ofinioalkey.cor	•	Were yearly scree	enings advised?		
View Upcomin(	gQuestions	hange Previous An	swers	No			
Change P	revious Answ	/ers	×	What was the res	ult of the recent s	creening	
Was the patie Yes • Why is thi	ent 50 years of ag	e or older? Change An		Positive			
		C	-	Did the patient ha	ve a positive fam	ily history of breas	t cancer?
Were yearly a No	screenings advise	:d?		No			
▼ Why is this		Change An		Snow details			
40 years of a recommender years, usually the data from	tograms are neces ge. Routine screen d for women betwe r at intervals of one the randomized tri ed for those patien	ing mammography en the ages 50 an to two years base	/ is d 69 ed on ning				

Add facts and view their importance. Select your answer and click **Submit Answer**. The "Why is this important?" section explains, with supporting documentation, the appropriate standards, and why each issue is important. Link to supporting documents for further details.

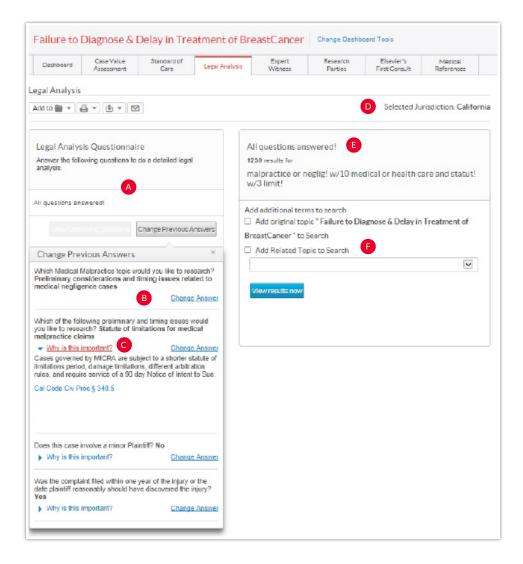
B **Spot care issues with every answer.** As you add each fact set, get an immediate green or red signal denoting potential Standard of Care issues.

Change answers as you learn more. Also view upcoming questions to determine their relevance to your case. You can skip questions that do not apply. To select a specific question from the Upcoming Questions list, just click **Answer this question** (not shown). You can link directly to supporting documentation without answering a question.

• Get additional insights. Show details displays an expanded standard of care summary and a link to a standard of care annotation.

#### Working in the Legal Analysis Pod

Conduct legal research on your specific medical malpractice issue and quickly find on-point cases, statutes, briefs and more. As you answer the questionnaire, you surface specific legal insights and relevant primary and secondary law for your case. Plus a complex terms-and-connectors search is developed automatically and displayed once you've answered all the questions. View the results across Lexis Advance content types. Use the result screen filters to focus further.



A Answer questions on the legal issue you want to research and click **Submit Answer**.

- B Select the link to change your answer as you receive more information or you wish to evaluate different approaches.
- **Find explanatory information** with the Why is this important? link. It provides links to key cases, codes and treatises relevant to your legal issue and your jurisdiction.
- **Save a step.** If you have selected a jurisdiction in the Case Value Assessment pod, that jurisdiction is applied here automatically.
- **View the search** developed for your answers. Even see how many results were initially located.
- Add additional concepts to your search, if you choose. Just click and the new number of retrieved results displays with the new search terms. When you're ready to review your results, click View results now.

#### Working in the Legal Analysis Pod

When you select **View results now** in the Legal Analysis pod, you move to the results page. This view is similar to the results view for Medical References.

Dashboard	Case Value Assessment	Standard of Care	Legal Analysis	Expert Witness	Research Parties	Elsevier's First Consu	
egal Analysi	s Results ope	n in Lexis Advanc	e research 🛱	View/Edit Legal An	alysis Questionnai	re 🔥	
lesults for	malpractice	or neglig! w/1	LO medical or h	nealth care an	d statut! w/3	limit! 🖾	Actions *
Snapshot		Cases (1,2	227)				
Cases		Add t		et - 🖸 🗟	B	Sort by:	Relevance
Statutes and	Legislation				1.4		
Administrative Regulations	e Codes and	🗆 1. 📥	Chosak v. Alam	eda County Me	edical Center, 1	153 Cal. App	o. 4th 549
Administrative	e Materials	C	Code Civ. Proc., § governing medical				Jurisdiction California
Secondary M	aterials		must be filed 340.5 applies to	actions for injury o	r death against a h	ealth	Court
Forms			care provider base	d upon such perso	n's alleged profess	ional	1st District Court of Appeals
- Show mo	re		negligence . section governing medical				Date Jul 20, 2007
			claim must be filed 166 P. 171: see	 Caprioglio, A Four	Year Statute Of		30120, 2007
larrow By		_	Limitations For M	edical Malpractice		iff's Case	
California		×	Be Barred? (1971) Supreme Court (	2 Pacific L.J rejected the strict o	ne-year rule, holdir	ng that	
	Clear	4	the statute of limit not run against a p			s would	
- Search Wi	thin Results		Like California, Col damages in medic				
			covers actions aga	inst " health care p	professionals," defi		
Entersearch	terms Q		persons licensed to				
Jurisdiction	n	-	Overview: Trial co against an optome				
Court		-	Code Civ. Proc., § provider' in the sta				
- Timeline			practicing medicine licensing requirement	under a statutory	exemption to State	-	
			incensing requirem	and for practicing i	neurcine.		
		🗆 2. 📥	Fein v. Perman	ente Medical G	roup, 38 Cal. 3	d 137	
			The court affirmed				Jurisdiction
			malpractice dama affirmed the post-v				California Court
910	20	15	statutory nonecon collateral sources (	omic damages lim	it and to account fo		Supreme Court
			in which it had fo	ound that the rising	cost of medical		Date
Jan 01, 1916	Dec 31, 2015		malpractice insura health care system				Feb 28, 1985
			availability of medi	cal	-		
			A number of state		ated Statutory pro/	VISICIDS	

- A **Return to your work** on your Legal Analysis Questionnaire.
- View results from all available content types, including primary law.
- C View Shepard's Signal<sup>™</sup> indicators, so you know at a glance if your law is still good. Click the indicator to move into Shepard's<sup>®</sup> Citations Service.
- Your Legal Analysis Questionnaire jurisdiction is applied to the filters automatically.

After you view your results and save the Legal Analysis pod, the display image on the main dashboard will show links to results by content category. Save steps; link to content directly from the main dashboard.

## Working in the Expert Witness Pod

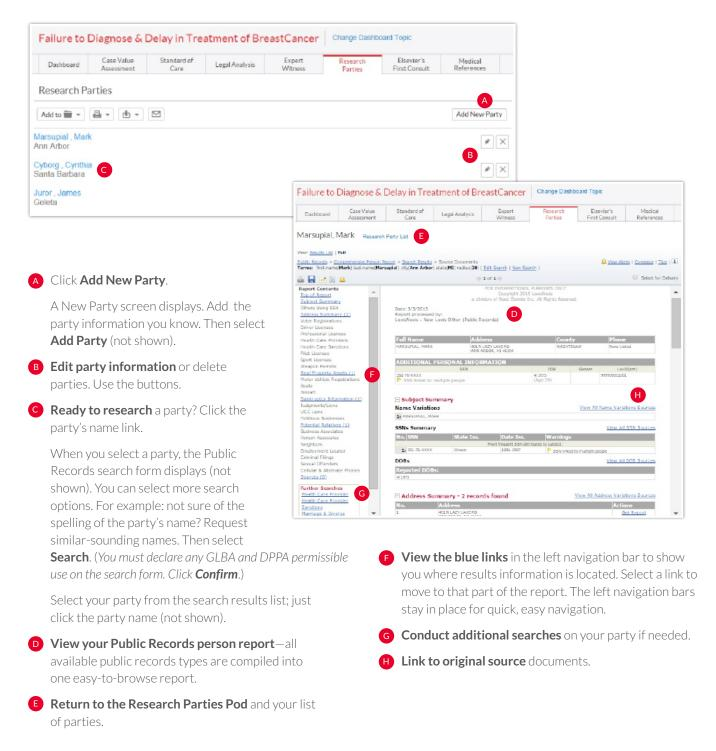
Find critical information—credentials, testimonial history, other case involvement and more—on hundreds of thousands of expert witnesses. The Expert Witness pod displays an alphabetical list of pre-selected experts based on your dashboard topic. You can easily narrow your results using several filters, and sort your results based on your preference.

	Value	Standard of Care	Legal Analysis	Expert Witness	Research Parties	Elsevier's First Consult	Medical Reference	P5			
arrow by											
ncology A	>	Add to j		•		Sort by:	Name(A-Z)	~			
earch within results		Aarons	son, Stuart Alar	M.D.,B.S.							
Enter Expert Name						State New York					
<ul> <li>Area of Expertise</li> </ul>		Oncology Biology	r	D		City New York	NY				
incology Ismatology	1676 533			Fail	ure to Diagnos	e & Delay in Tre	atment of Br	eastCancer	Change Dashi	ooerd Topic	
ternal Medicina ledical Oncology	528 295	incondine.			shboard Case Val	ua Standard of	Legal Analysis	Expert Witness	Research Parties	Elsevier's First Consult	Medical Reference
More C	173	Dna Test Virology	ing & Analysis	Expe	ert Witness : Exper	Witness List					
		Microbiol		Exper	t Witness : <mark>Vine</mark>	r, Edward David N	<b>И.</b> D.				
elect multiple		Breast Co	AFICE	Snap	shot	Snapshot					
<ul> <li>you enter the Expert Witness pod. The list is automatically filtered by the specialties relevant to your dashboard topic. Click "X" to remove the filter.</li> <li>Search for a specific expert. Enter a name and click the magnifying glass icon—a quick way to check out a referred expert or an opposition expert.</li> <li>Refine your expert list by adding additional areas of expertise or geographical requirements.</li> </ul>				In The New Legs Web	s al News	F Address 3 Coper P Telephony 850342201 Curriculur 1 Record View all Cu	e 7 , 8563422439 , 85 m Vitae (CV) miculum Vitae olvement - Jury	H Ien,NJ 08103 , 1633	ements	N/IIIanova,PA Planoff Defendant	
Select an exp snapshot sum											
Return to yo	ur exp	<b>ert</b> witnes	s list.			overview o	of the expo	ert's affili	ations a	nd link to	
<ul> <li>Use the navigation links to move to different information included with the expert report. Expert Witness Analysis includes links to trial and deposition transcripts, expert reports and affidavits, etc.</li> <li>Click here for a printer-friendly snapshot view.</li> </ul>					chart sł	e CVs. <b>al details</b> at nows you po nse—jurisdi	ossible te	stifying b	iases—fo	or the plai	ntiff

### Working in the Research Parties Pod

Better understand parties' histories, backgrounds and connections to the case. Add the names of plaintiffs, defendants, witnesses, jurors, etc., to the Research Parties pod then search through the exhaustive collection of LexisNexis® Public Records. View assets, professional licenses, potential relatives and business associates, employment, criminal and bankruptcy filings, and much more.

Begin by adding parties you wish to research.



# Working in the Elsevier® First Consult Pod

Each Elsevier First Consult document brings you medical summaries that leverage evidence-based medical information condensed into succinct and trustworthy clinical answer sets by physician specialists. These documents are thorough enough for medical practitioners to rely on while remaining straightforward enough for attorneys who need a better understanding of their medical topic. Navigate to sections of interest easily. Then select the **Medical References** tab for additional journals, textbook and image references on your topic.

Select your topic from the Elsevier First Consult pod on the dashboard screen. For example, select **Breast Cancer**. Or, click **View all Results** to see additional related topics. Select a topic and full-text Elsevier First Consult documents display automatically.

A Navigate to sections of interest. Failure to Diagnose & Delay in Treatment of BreastCancer Change Dashboard Topic Select a blue topic link in the left CaseValue Medical References Standard of Legal Analysis Elsevier's First Consult Dashboard navigation bar. Elsevier's First Consult С **B** Find helpful information in the Breast cancer Change Medical Topi resources section. Here are some Addto 🚔 🔹 🖄 🔹 🔟 examples: Key points Key points • Summary of evidence · Breast cancer is the most common cancer in women in the U.S. Background · Population-based screening with mammography has led to earlier detection and better overall Description compiles the evidence details prognosis Epidem (ploov) . The most common clinical presentation of breast cancer tumors not detected by mammography is a Causes and risk factors from all document sections. new lump or mass Screening The diagnosis is based on pathologic analysis of a tissue biopsy Footnotes here correspond Summary approach · Surgery (mastectomy and lumpectomy) with adjuvant chemotherapy and/or hormonal therapy is the Population at risk with information in mainstay of treatment for early-stage breast cancer Screening modalities · Prognosis after treatment depends on size of the tumor, histology, and nodal involvement Breast self-examination sections noted below. Mammography Back References Breast tomosynthesis Evidence references provides Desc Magnetic resonance imaging Evidence references [1] GetZsche PC, Jørgensen KJ. Screening for breast cancer with mammography. Cochrane Database Syst Rev. 2013 C0001877 PubMed CrossRef Primary prevention citations through the PubMed - Br Summary approach frequ link (abstract) or the CrossRef Population at risk [2] Cuzick J, Sestak I, Bonanni B, et al; SERM Chemoprevention of Breast Cancer Overview Grou - Le Selective oestrogen receptor modulators in prevention of breast cancer: an updated meta-analysis of individual participant data. Lancet. 2013;381:1827-34 (full text, although some links • Eti Eviden mbo L, Carbine NE, Wallace J. Prophylactic mastectomy for the prevention of breast cancer Database Syst Rev. 2010:CD002748 Resources may require an additional CrossRef Summary of evidence subscription). work RT, Col N, Winer EP, et al. American Society of Clinical Oncology technology assessment cologic interventions for treast cancer risk reduction including tamoxifen, raioxiferie, and s inhibition. J Clin Oncol 2002;20:3328-43 Evidence • Guidelines are a listing of /G. Costantino JP. Wickerham DL, et al. Effects of tamoxifen vs raloxifene on the risk of invasive breast cancer and other disease outcomes: the NSABP study of tamoxifen an (STAR) P-2 trial. JAMA 2006;295:2727-41. rossRef References accepted guidelines from medical Evidence references institutions and associations for G, Costantino JP, Wickerham DL, et al; National Surgical Adjuvant Breast and Bowel Project. Guidelines the National Surgical Adjuvant Breast and Bowel Project Study of Tamoxifen and Ralox 2 Trial: Preventing breast cancer. Cancer Prev Res (Phila). 2010;3:696-706 further research. Further reading PE, Ingle JN, Alés-Martínez JE, et al; NCIC CTG MAP.3 Study Investigators. Exemestane for incer prevention in postmenopausal women. N Engl J Med. 2011;364:2381-91 Codes ICD-9 Codes and ICD-10 Codes ICD-9 code are insurance billing codes and ICD-10 code their definitions to assist you as FAQ you review medical records. Current contributors • Current contributors include medical specialists who

Sign in: www.lexisadvance.com | Learn more: www.lexisnexis.com/masterthemedicine

contributed to the Elsevier
 First Consult document.
 Expand your research to images and additional journals and texts

(see next page).

#### Working in the Medical References Tab

When you select the Medical References tab, Lexis Medical Navigator automatically enters a complex medical-terms search on your topic. Results are returned from more than 1,600 Elsevier full-text journals, textbooks, plus Medline® abstracts and more than 2,000 high-resolution, 3-D medical images you can save and use. (You can select the Medical References tab from any Dashboard screen. You can refine results to specific publication types, time frames, etc., and add specific search words.)

ailure to l	Diagnose & L	Delay in Tre	atment of Bre	east Cancer	Change Dashbo	and Topic			
Dashboard	Case Value Assessment	Standard of Care	Legal Analysis	Expert Witness	Research Parties	Elsevier's First Consult	Medical References		
Medical Re	eferences	ipen in Lexis Adva	ince research 🖾	А		Rei	erences Illustration		
Results for:	"Breast Cano	er" or "malig	nant tumour of	f breast" or "i	malignant tum	or of breast	t" or "malignant		
oreast tum	or" or "cancer	of breast" or	"malignant bro	east neoplasi	m" or "Breast (	A" or "mal	ignant neoplasn		
of breast" o	or "Malignant	neoplasm of t	the breast' or '	Breast Canc	er" 🖸 Actio	ns =			
	-								
Dockets		Scientific	(10,000+)				E		
Directories	6	Add t		••	0	Sort by: R	elevance 👻		
News									
Legal News		□ 1. N	ledicoPort: A me	dical search e	ngine for all				
Scientific			omputer Methods an COMPB 1 73-88, 87		medicine, (2007) 86		Content		
Company and	f Financial				Broast Carring ma'		Publications		
Web		C	rankings. Consider the top 10 hits for 'Breast Carcinoma' and Cancer of Breast' shown in Tables 9 and 10, respectively. Note Date						
* Show mo	vre		that, the Apr 01, 2007 the influence of concept generation especially in the query for						
larrow Bv			east cancer". When t included	the concept gene	eration was used, the	e answer			
			though these docum						
<ul> <li>Search Wit</li> </ul>	thin Hesults		east cancer". There neept generation	fore, the answers	set of the system wit	n			
Entersearch	terms Q	G							
					e of Adenosine I	Desminase A	Activity in Benign		
<ul> <li>Category</li> </ul>		8	nd Malignant Bre	east lumors					
- Publication	Туре		chives of Medical Re	esearch, (2010) 41	ARMEDR 1 14-18,		Content		
Magazines & J	ournais 151.420		ords				Scientific Publications		
Scientific Mater		al	K. Singh; Serum adenosine deaminase, 5'-nucleotidase and alkaline phosphates in breast cancer patients; Indian J Med Res; Date						
Legal News	62	V	ol. 101, (1995), pp. 2	47-249			Jan 01, 2010		

- View the search created for your topic. To save the search to a Folder or to create a link of the results that can be shared, Click Actions.
- B Move from Medical References (default display) to medical images.
- Navigate across all available content types. Medical journals and images are in the Scientific content category (default display).
- Add specific documents to your Folders or deliver via print, download or email. Click the checkbox next to a document, then select the icon you need.

- **E Re-sort documents** by date, title and more.
- **F** See search terms in context, highlighted in yellow.
- **6 Refine the search** with additional terms you want to find within your results. Or use the list of filters to focus to specific time frames, publication types, geographical areas and more.
- H Open in Lexis Advance research to launch your own follow- up searches across scientific content (default), or any other category you select.

### Conducting Additional Research (outside Lexis Medical Navigator tools)

While Lexis Medical Navigator offers you a variety of tools, you can also complete research tasks outside Lexis Medical Navigator screens, depending on your subscription options. To utilize these Lexis Advance tools, select  $\checkmark$  in the header next to the Lexis Medical Navigator trademark.

Lexis Advance® Lexis Medical	Navigator <sup>—</sup>					Client -None- •	History +	More +
Q Research	යි] Coursel Denchmarking	uti	A Suite	Enis Medical Navisator	Medical Navigator~			
(i) Public Records	LIL Werdler & Settlement Analyzer	Lend	6 <sup>th</sup> Advance® Tax	Law 360	Q.			
量 LexisNexis® CourtLink	LesisNesis® Dossier		iois Practice Advisor®	LexisNexis® Cat & Print	View all Medical Topics			
LexisNotis <sup>®</sup> Publisher	Lexis <sup>®</sup> Securities Mosaic <sup>®</sup>		Shepards <sup>4</sup> BriedCheck <sup>1M</sup> Shepards <sup>4</sup> BrietLink					
Cardiovascular Medicine & Surgery								
			Chiropractic Me Cosmetic Surge					
			Dental					

#### Research a specific subscription source

- A. Click → next to Lexis Medical Navigator in the black header at the top of most Lexis Medical Navigator screens. Select Research.
- B. **Enter** a full or partial title in the red search box, e.g., ENTER: lancet
- C. **Select** a title, e.g., The Lancet Oncology, to add it as a search filter, i.e., search only in that source. Enter your search terms in the red search box and click **Search**.

Alternatively select the **Get documents** link to retrieve all available documents for that source. Use the left navigation filters to refine your results.

#### Research medical and scientific journals

Most medical and scientific journals, including Elsevier journals, are included in the Scientific content category.

- B. **Click Filters** in the red search box. Select **Category** and check Scientific.
- C. **Enter** your search terms in the red search box, e.g., ENTER: brca-1 brca-2 and click Search.

#### Find medical illustrations/images

- A. Click → next to Lexis Medical Navigator in the black header at the top of most Lexis Medical Navigator screens. Select Research.
- B. Enter: Archie in the red search box and select the Table of Contents link next ArchieMD 3D Medical Images.
- C. **Browse** the Table of Contents. Click ► to open a level; click 6to close a level. To search the TOC be sure to select the TOC only in the search option.

D. **Click a blue link** to open an image description. Within an image description, you can link to full-size images and save high-resolution JPEGs for use in your matter.

To return to the TOC, click the **Table of Contents** link in the left margin.

Alternatively, you can search within the Archie library the same way you would research a specific subscription source. Follow the steps under the "Research a Specific subscription source" header, typing "Archie" into the red search box.

#### Generate an expert witness report

(LexisNexis® Litigation Profile Suite)

- A. Click next to Lexis Medical Navigator in the black header at the top of most Lexis Medical Navigator screens. Select Litigation Profile Suite.
- B. Enter the expert name in the red search box, e.g., Enter: mark marsupial (Click Filters if you want to refine to a specific area of expertise or state.) Click **Search**. (You can also search by area of specialty and location.)
- C. Select your expert's name from the results list.
- D. View your report. (See Expert Witness Pod for details.)

#### Research LexisNexis® Public Records

To request a Comprehensive Report on a person, business or location:

- A. Click → next to Lexis Medical Navigator in the black header at the top of most Lexis Medical Navigator screens. Select Public Records.
- B. **Confirm** if you have a GLBA- or DPPA-approved use. Make your selection and click **Confirm**.
- C. **Select** the link for your Comprehensive Report type, e.g., Comprehensive Business Report.
- D. **Enter** the information you know in the search form and click **Search**.

LexisNexis, Lexis Advance, the Knowledge Burst logo and Shephard's are registered trademarks of RELX Inc. Lexis Medical Navigator and Shephard's Signal are trademarks of RELX Inc. Other products or services may be trademarks or registered trademarks of their respective companies. © 2018 LexisNexis. All rights reserved. LNL01116-1 0118

